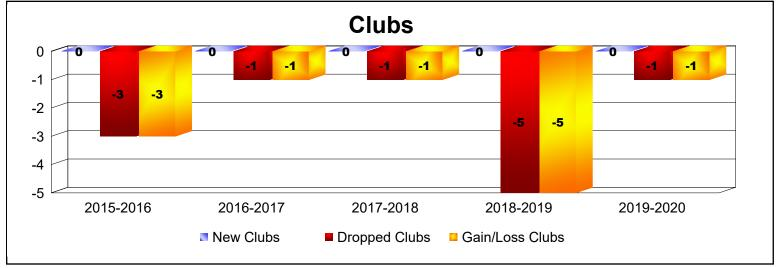
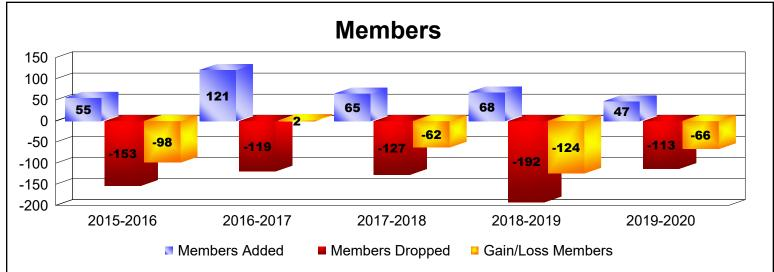
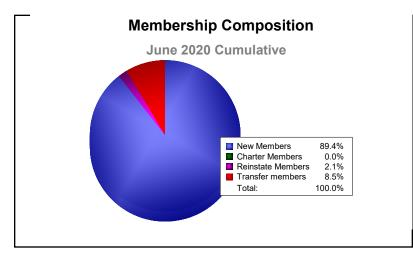
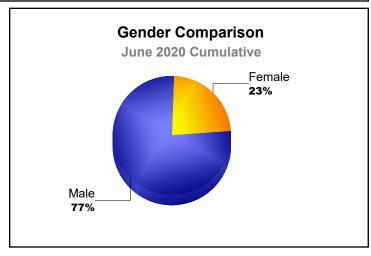
District 9 NC As of June 2020 Cumulative

Year	New Clubs	Dropped Clubs	Gain/ Loss Clubs	New Members	Charter Members	Reinstate Members	Transfer Members	Total Member Added	Total Members Dropped	Gain/ Loss Members
2015-2016	0	-3	-3	49	1	1	4	55	-153	-98
2016-2017	0	-1	-1	114	0	0	7	121	-119	2
2017-2018	0	-1	-1	60	0	1	4	65	-127	-62
2018-2019	0	-5	-5	48	1	2	17	68	-192	-124
2019-2020	0	-1	-1	42	0	1	4	47	-113	-66
Average	0	-2	-2	63	0	1	7	71	-141	-70









MBR0065 Page 1 of 1 7/7/2020 3:43:18AM